

Islamic Development Bank ("IsDB") Banque Islamique de Développement

البنك الاسلامي للتنمية

February 2014

www.isdb.org

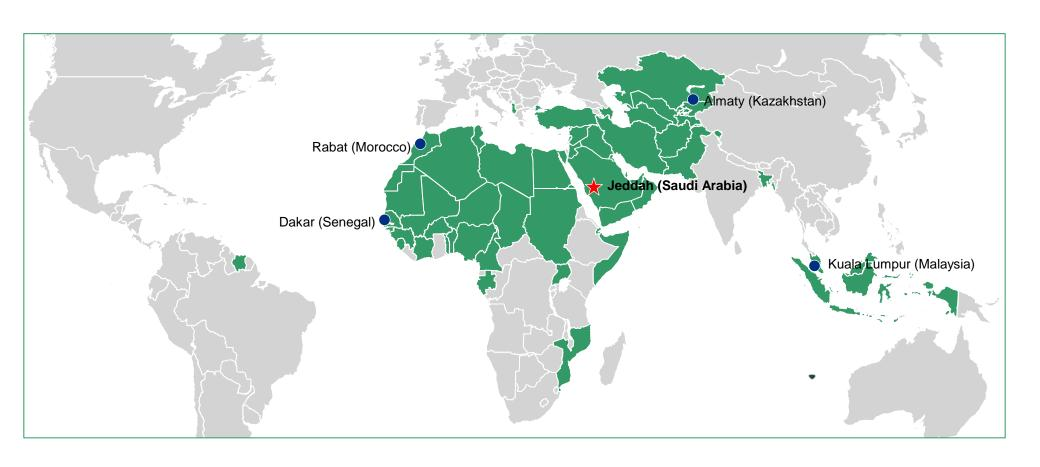
Table of Contents



I.	Overview & Development Activities	4
II.	Financial Profile of IsDB	9
III.	IsDB in the Capital Markets	16
IV.	Peer Group Comparison	19
V.	Key Terms of IsDB's US\$ Benchmark Sukuk	22
VI.	Investment Highlights	25
App	pendix	27

IsDB: 56 Member Countries Globally









I. Overview & Development Activities

IsDB: Introduction



Overview

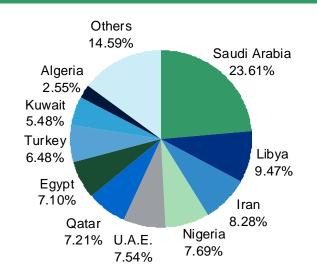
- Established in 1975 and headquartered in Jeddah, the Kingdom of Saudi Arabia
- Purpose: To foster the economic development and social progress of member countries in a commercially viable manner
 - Currently 56 member countries from the Middle East, Africa, the Asia Pacific Region, South Asia, Europe and South America
 - Regional offices in Kazakhstan, Malaysia, Morocco and Senegal
 - Field representatives in several member countries
 - All financial transactions are in compliance with Islamic law (Shariah)

Mission Statement

"We are committed to alleviating poverty, promoting human development, science & technology, Islamic banking & finance and enhancing cooperation amongst member countries in collaboration with our development partners

Key Financial Indicators		
As of Financial Year-End Nov. 2012 (US\$ billion)		
Total Assets	17.4	
Authorized Capital	45.8	
Paid-up Capital	7.0	
Ratings	Aaa/AAA/AAA	

Ownership



Notes:

- IsDB's unit of account 1 Islamic Dinar = 1 Special Drawing Right of the IMF
 Exchange rate of ID 1 = US\$ 1.52623 used throughout this presentation as per IMF 14 November 2012
- IsDB's financial year is the lunar Hijrah year (11 days shorter than the solar Gregorian year)
- Throughout this presentation, financial data for Financial Year-End November 2012 are based on Audited Accounts

IsDB Group and Operations



IsDB Activities

- Project Finance, Loans and Technical Assistance aimed at the development of:
 - Agriculture
 - Basic Infrastructure & Industrial sectors
 - Education
 - Healthcare and other Social Sector Institutions
- Equity Investment and Lines of Financing for the development of Financial Institutions

IsDB Priority Areas

- Human Development
- Agricultural and Rural Development and Food Security
- Infrastructure Development
- Private Sector Development (ICD)
- Intra-Trade Among Member Countries (ITFC)
- Research and Development in Islamic Banking and Finance

Key IsDB Group Members*



 International Islamic Trade Finance Corporation (ITFC): Supports trade finance activities amongst member countries



Islamic Corporation for the Development of the Private Sector (ICD): Supports the private sector in the member countries



Islamic Corporation for Insurance of Investment and Export Credit (ICIEC): Provides investment protection and export credit insurance for member countries

b

Consistently Rated 'AAA'



7

IsDB's 'AAA' is predominantly derived from its standalone credit profile in contrast to other multilateral development banks' ("MDB") reliance on 'AAA' rated callable capital

Moody's

(Since 2006) Last Rating: Nov. 2013



eligible for inclusion in the liquidity buffer of banks under the FCA supervision. (BIPRU 12.7.2)

"Low leverage..."

"Very strong capitalization..."

"Established track record in terms of asset quality..."

"Preferred Creditor status..."

"Strong commitment from shareholders..."

"Strong liquidity..."

STANDARD &POOR'S

(Since 2002) Last Rating: Dec.2013



FitchRatings

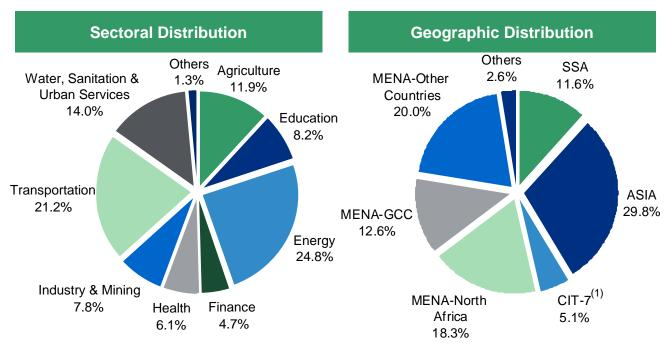
(Since 2007) Last Rating: June 2013

Source: Rating Agencies Reports

Last Rating: June 2013

IsDB's Portfolio Demographics: Well diversified





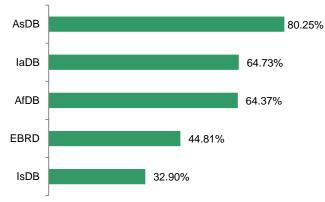
- IsDB conducts business across Asia, Africa and the Middle East through its 56 member countries
- Given this, IsDB has one of the broadest operational scopes among major MDBs
- Exposure limits by country help achieve asset diversification and minimise excessive concentration of risk within member countries
- Similarly, IsDB's asset portfolio is well diversified by sectors with no sector accounting for more than 25% of financing

Source:	IsDB's Economic Research and Policy Department;
oouloc.	13DD 3 Economic Research and Folloy Department,

(1) Countries in transition 7 ("CIT-7"): Albania, Azerbaijan, Kazakhstan, Kyrgyz Rep., Tajikistan, Turkmenistan, Uzbekistan

Regional Lending Profile: IsDB vs. Other MDBs		
IsDB	Middle East, Africa, Asia & Others	
AfDB	Africa	
EIB	Europe, esp. EU member countries	
AsDB	Asia-Pacific	
EBRD	Europe & CIS	
laDB	LATAM & the Caribbean	

Concentration of Top 5 Exposures/T. Loans



Source: Fitch rating reports 2013



II. Financial Profile of IsDB

IsDB's Capital Structure & Strong Capital Adequacy



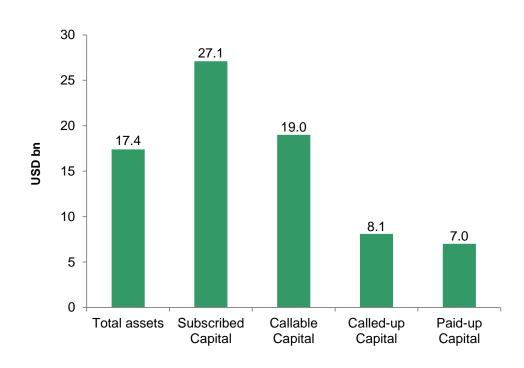
Stable Capital Structure

- Ordinary operations are funded primarily by shareholder's equity from IsDB's member countries
- Member countries are irrevocably committed to pay their portion of subscribed capital
- IsDB has maintained a high equity / assets ratio above 60% since inception*
- Calls are made in freely convertible currencies acceptable to IsDB
- IsDB's shares cannot be pledged, encumbered, and cannot be transferred to any entity

Strong Capital Adequacy

- Very strong capital base 75% of total capital held by oil and gas exporting countries
- Capital Adequacy Ratio at 61.1%** is one of the highest amongst peers (Equity/Total Assets)
- Total amount of equity investment, loans outstanding and other ordinary operations cannot, at any time, exceed the total amount of unimpaired subscribed capital, reserves. deposits, other funds raised and surplus included in the **Ordinary Capital Resources**

IsDB's Capital Structure - Nov. 2012



Nov. 2012	US\$ million
Total Paid-up Capital and Total Reserves (usable equity)	10,613
Operating Assets***	10,819

Source: 2012 Audited Financial Statements:

Note: Following numbers have been revised based on the Board of Governors' approval dated 22 May 2013 - Authorized Capital was increased to US\$150.0 bn; Subscribed Capital was increased to US\$75.0 bn; Callable Capital was increased to US\$61.3 bn; Called-up Capital was increased to US\$13.7 bn (exchange rate of ID 1 = US\$ 1.50)

^{*} Based on the Board of Governors approval dated 22 May 2013

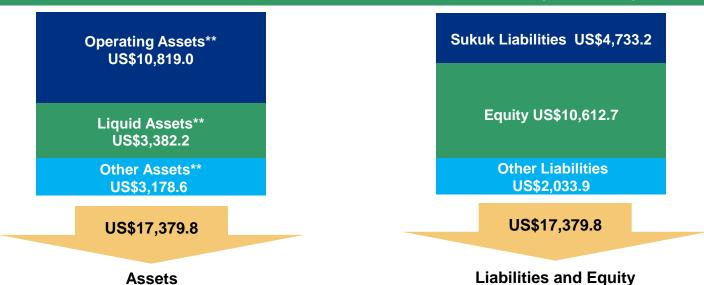
^{**} As per Fitch Ratings Report, June 2013

Financial Highlights



(US\$ million)	Nov 2012	Nov 2011	Dec 2010	Dec 2009
Total Assets	17,379.8	15,798.3	13,839.2	13,316.9
Total Liabilities	6,767.1	5,679.9	4,027.2	4,327.1
Shareholders Equity	10,612.7	10,118.4	9,811.9	8,989.8
Gross Income	692.9	573.6	544.7	555.2
Net Income	174.3	166.3	258.9	190.5

Balance Sheet Overview – As of Financial Year-End Nov. 2012 (US\$ million)



Source: 2009-2012 Audited Financial Statements:

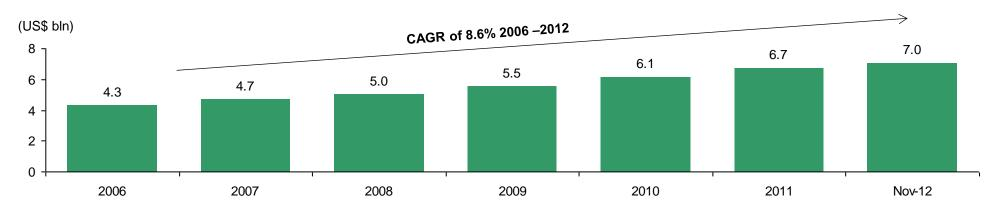
- Exchange Rate of ID 1 = US\$ 1.52623 has been applied across all years, numbers may differ from other sources which may have applied different exchange rates
- Operating Assets include: Istisna'a, Installment Financing, Loans and Ijarah; Liquid Assets include Cash and Cash equivalents, Commodity Placements and Investments in Sukuk. Other Assets include accrued income and other assets, investments in equity, investments in subsidiaries, investments in trust funds, investments in associates, investments in fixed assets and Murabaha Financing with short-term maturity

Key Performance Metrics



Selected Key Ratios as of Year-End Nov. 2012				
LEVERAGE:				
Debt to Equity Ratio*	57.5%			
CAPITALIZATION:				
Assets/Total Liabilities	257%			
Equity/Total Liabilities	157%			
LIQUIDITY:				
Liquid Assets/Short Term Liabilities**	248%			
Liquid Assets/Total Liabilities	50%			

IsDB's Paid-Up Capital



Source: 2006-2012 Audited Financial Statements

^{*} Debt includes Sukuk liabilities and commodity purchase liabilities

^{**} Short Term Liabilities includes Commodity purchase liabilities

Conservative Risk Management



Risk Management Controls

- Exposure limits are determined by the Group Risk Management Department
- The Treasury department and the business units each has risk management functions that manage and control the exposures in the respective businesses

Credit Risk

- Preferred creditor status on sovereign financing:
 - >90% of all financing is sovereign guaranteed
 - Remaining exposure to public private partnerships typically with elements of sovereign support
- Exposure to member countries is diversified with a view to avoid excessive concentration of risk. IsDB has established exposure limits for each country

Currency Risk

- Investment portfolio is held in currencies in line with the Islamic Dinar (SDR) basket currency which provides a natural currency hedge (consists of US\$:41.9%, EUR:37.4%, GBP:11.3%, JPY:9.4%)
- All of IsDB's financing operations are denominated in the component currencies of ID. IsDB does not trade in currencies

Liquidity Risk

- Conservative approach to liquidity management; IsDB maintains sufficient liquidity levels to fulfill all commitments for a period of 12-18 months
- IsDB's policy with regards to liquidity management requires IsDB to hold substantial liquid assets, which include cash, cash equivalents, commodity placements and Murabaha financing with short-term maturity of three to twelve months
- The Waqf Fund (Endowment Fund) provides an additional layer of liquidity protection with total assets of US\$ 1.71 billion

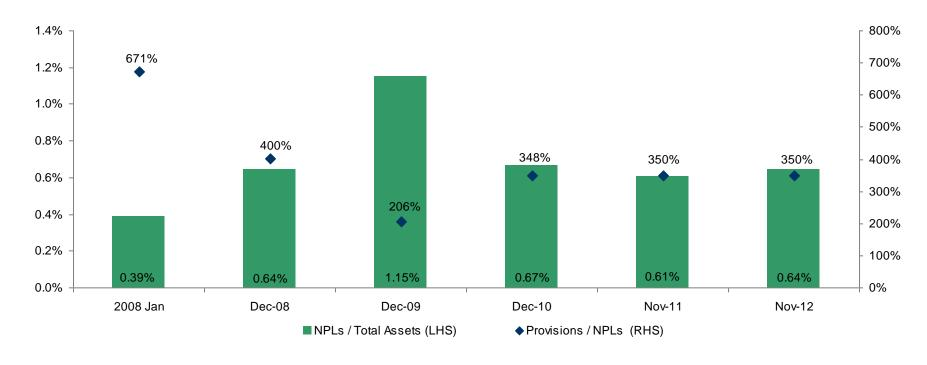
Interest Rate Risk

- IsDB endeavors to minimise rate mismatches in liabilities and financing portfolio
- IsDB utilises Shariah compliant hedging to mitigate any mismatches

Conservative Provisioning Policy



Since the end of 2009, IsDB's total NPLs to Total Assets have fallen considerably reflecting the Bank's prudent approach to managing risk on its earning assets

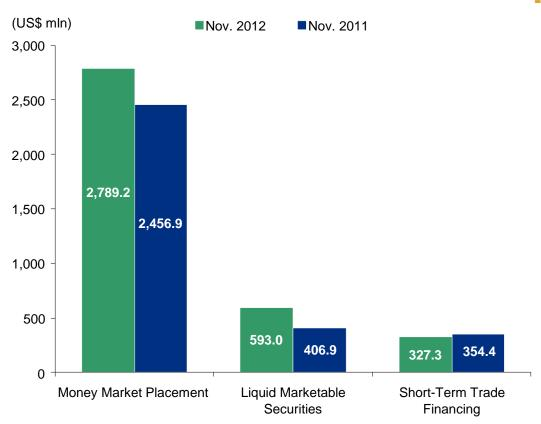


- IsDB maintains a conservative provisioning policy for recording impairment of financial assets:
 - Detailed portfolio assessment made at each balance sheet date to determine impairment of financial assets
 - Portfolio provision created where there is objective evidence that unidentified losses may be present in the portfolio at the balance sheet date

Prudent Investment Management of Treasury Portfolio



The Treasury Department manages more than US\$ 3.5 billion of funds comprising commodity placements with financial institutions, investments in liquid marketable securities and short-term trade financing activities



- Money market placements* comprise over half of total treasury investment portfolio:
 - minimum rating of single 'A' for non-member country FIs
 - for placements with member country FIs, at least 85% of exposure is to institutions rated "BBB" or higher
 - conservative country and entity limits

Conservative approach to investments in marketable securities to better manage overall portfolio risk:

- investment grade for corporate paper
- selective approach for sovereign investments
- total size not to exceed 10% of total issuance

Similarly, IsDB maintains a prudent strategy for its short-term trade financing portfolio**:

- mainly focused on member countries
- non-member countries are required to provide sovereign guarantees in order to avail trade financing
- total size of Murabaha financing does not exceed US\$1 bln

Source: 2011-2012 Audited Financial Statements

- * Money Market Placements = Commodity Placements +Cash and Cash Equivalents
- ** Short Term Trade Financing = Murabaha Financing with maturities of <6 months



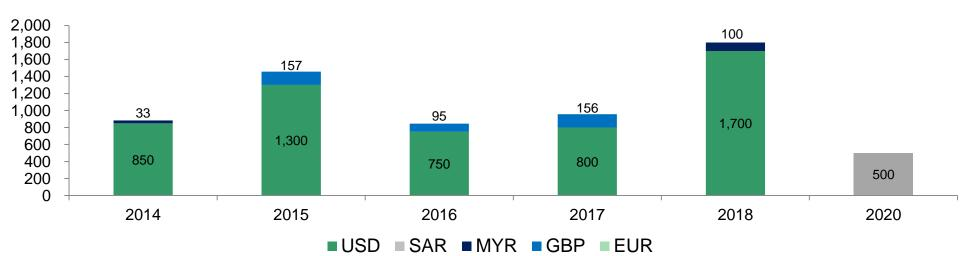
III. IsDB in the Capital Markets

IsDB's Funding Strategy



- IsDB has, as a matter of internal policy, targeted a growth rate of 10% p.a. for operational growth.
- Primary driver of asset growth will be project financing in member countries as part of the Member Country Partnership Strategy (MCPS)
- IsDB has demonstrated its commitment to the Sukuk market with successive issuances after 2009 and strengthened its profile as a regular issuer. While IsDB will be raising additional resources going forward, it will always maintain a conservative approach to the leverage of the Bank
- In addition to having tapped the public markets regularly in the past five years (2009-2013), IsDB has also become a
 frequent issuer in raising funds in private placement format
- IsDB has an EMTN program with a limit of US\$ 10.0 billion registered and listed on the London Stock Exchange,
 Nasdaq Dubai and Bursa Malaysia





IsDB's Funding Strategy: Capital Market Activities



- IsDB's capital markets objectives:
 - Develop a liquid yield curve as part of IsDB's wider strategic objectives
 - Enhance its profile in the international capital markets and reach out to new investors
 - To establish a benchmark in the Supranational market
 - Undertake issuance in or linked to different currencies

Benchmark Program (Public Issuances)

- Establishing a track record by issuing benchmark transactions in the Reg S market
- Deepening and broadening investor base
- Policy of tapping markets every year through a US\$ benchmark issuance

- US\$ 400 mln 3.625% Sukuk
 Matured in 2008
- US\$ 500 mln Floating Rate
 Sukuk Matured in 2010
- US\$ 850 mln 3.172% Sukuk Due 2014 (XS0451543358)
- US\$ 500 mln 1.775% Sukuk
 Due 2015 (XS0552790049)
- US\$ 750 mln 2.350% Sukuk Due 2016 (XS0628646480)
- US\$ 800 mln 1.357% Sukuk
 Due 2017 (XS0796312055)
- US\$ 1,000 mln 1.535% Sukuk
 Due 2018 (XS0939694138)

Non-Benchmark Program (Private Placement)

- Ultimate objective is to make lending possible in local currencies and reduce exchange rate risk for borrowers
- Preparatory work in progress in several markets
- Tapped local currency markets in Asia, Middle East and Europe
- GBP 100 mln Sukuk Due 2015
- GBP 60 mln Sukuk Due 2016

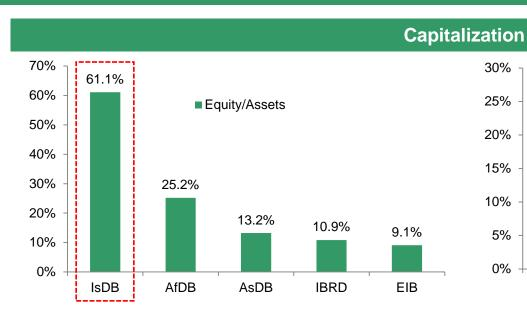
- GBP 100 mln Sukuk Due 2017
- MYR 300 mln Sukuk Due 2018
- MYR 100 mln Sukuk Due 2014
- SAR 1,875 mln Fixed & Floating Rate Dual Tranche Sukuk Due 2020
- SG\$ 200 mln Floating Rate Sukuk matured in 2012
- US\$ 300 mln Floating Rate
 Sukuk Due 2015
- US\$ 500 mln Floating Rate
 Sukuk Due 2017
- US\$ 700 mln Floating Rate
 Sukuk Due 2018

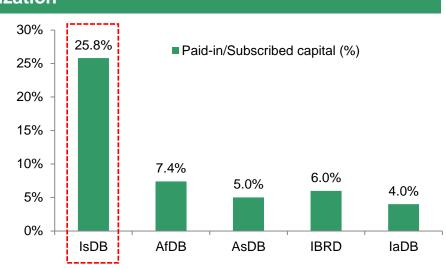


IV. Peer Group Comparison

Capitalization, Leverage and Profitability

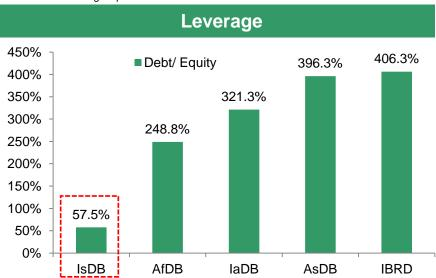




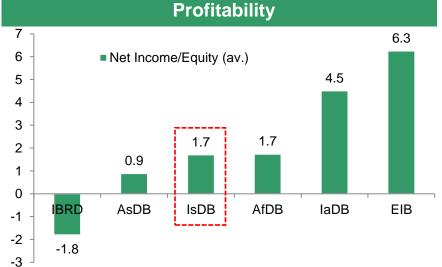


Source: Fitch Rating Reports 2013

Source: Fitch Rating Reports 2013



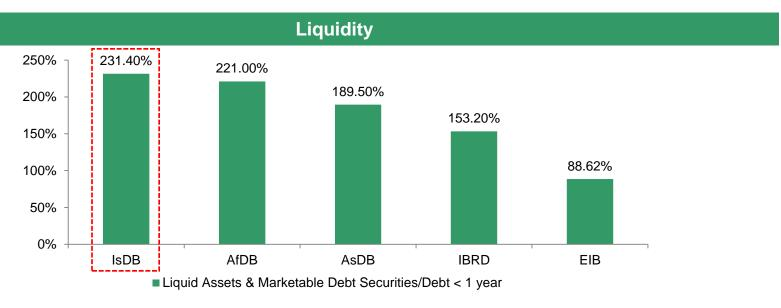




Source: Fitch Rating Reports 2013

Liquidity and Rating





Source: Fitch Rating Reports 2013

Ratings

	Moody's/S&P/ Fitch Ratings	Standalone Credit Profile (S&P)
IsDB	Aaa/AAA/AAA	AAA
 EBRD	Aaa/AAA/AAA	AAA
IBRD	Aaa/AAA/AAA	AAA
EIB	Aaa/AAA/AAA	AA
AfDB	Aaa/AAA/AAA	AA+
AsDB	Aaa/AAA/AAA	AA+
IADB	Aaa/AAA/AAA	AA

Source: S&P, Moody's and Fitch Rating Reports 2013



V. Key Terms of IsDB's US\$ Benchmark Sukuk to be issued under the USD 10 billion MTN Programme

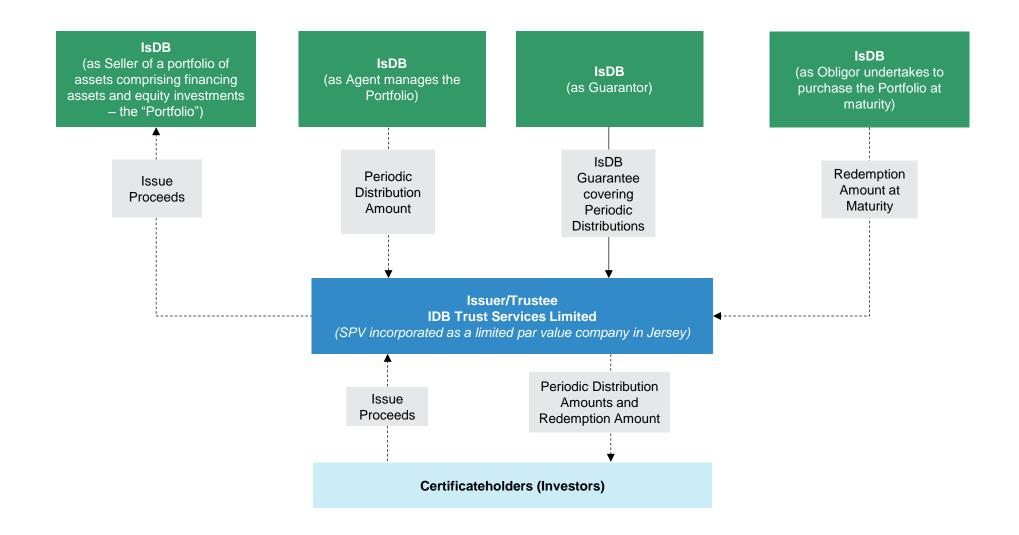
Key Terms of a new US\$ Benchmark Sukuk to be issued under the US\$ 10 billion MTN Programme



Issuer	IDB Trust Services Ltd
Guarantor / Obligor	• IsDB
Credit Ratings	AAA/ Aaa / AAA (S&P, Moody's, Fitch)
Format	Reg S Sukuk
Trade Date	• February [], 2014
Settlement Date	• February [], 2014
Maturity	• TBD
Size	Benchmark
Profit Rate	• TBD
Spread over Mid-Swaps	• TBD
Price	• 100.00
Governing Law	English law
Listing	London Stock Exchange, Bursa Malaysia and Nasdaq Dubai
JLMs	 CIMB, Commerzbank, First Gulf Bank PJSC, HSBC, Natixis, National Bank of Abu Dhabi PJSC, Standard Chartered Bank

Sukuk Structure Overview





------ Contractual Arrangement Cash Flow

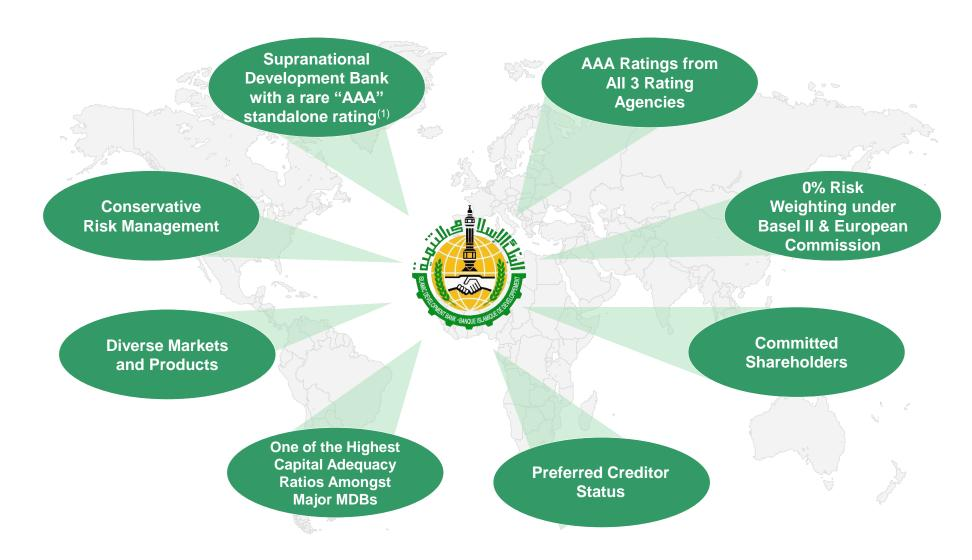
The above is a summary of the key features of the structure of an offering under IsDB's Sukuk Programme. For a complete description of the structure, please refer to the Base Prospectus



VI. Investment Highlights

Overview and Investment Highlights







Appendix: Selected Co-Financing Projects by IsDB with Other MDBs/Lenders in Various Regions

Example of Projects Co-Financed By IsDB



Republic of Kazakhstan : Highway Project

Project Description:

- Construction of 57 kilometer, Category 1 (4-lane) road in the Taraz Oblast (Region) of Kazakhstan
- A part of the mega project "Reconstruction of Western Europe-Western China International Transit Corridor"
- 20-year project tenure

Sponsor: Government of the Republic of Kazakhstan

Total Amount: US\$ 7 billion

IsDB Participation: US\$ 170 million (Phase-I)

Tenure: 20 years including 4 years gestation

Financiers: IsDB, WB, ADB, EBRD, JICA













Example of Projects Co-Financed By IsDB



Djibouti: Doraleh Container terminal

Project Description:

- Construction of a new container terminal with a total quay line 1.05 km long
- Project represents the first ever PPP style financing in Djibouti

Sponsors:

- Port Autonome International de Djibouti (PAID)
- Dubai Ports World (DPW)

Total Amount:
US\$ 397 million

IsDBParticipation: US\$ 67 million (US\$ 15 million sell down to OPEC Fund for International Development)

Tenure: 10 years

Financiers: IsDB, AfDB, Dubai Islamic Bank, Proparco, Standard Chartered Bank, West LB















Disclaimer



IMPORTANT: YOU ARE ADVISED TO READ THE FOLLOWING CAREFULLY BEFORE READING, ACCESSING OR MAKING ANY OTHER USE OF THE MATERIALS THAT FOLLOW.

Save for the information presented in Part V (Peer Group Comparison) of this presentation, (which information has been extracted exclusively from the sources stated therein) these materials have been prepared by and are the sole responsibility of Islamic Development Bank (the "Company") and have not been verified, approved or endorsed by any lead manager, bookrunner or underwriter retained by the Company.

These materials are provided for information purposes only and do not constitute, or form part of, any offer or invitation to underwrite, subscribe for or otherwise acquire or dispose of, or any solicitation of any offer to underwrite, subscribe for or otherwise acquire or dispose of, any debt or other securities of the Company ("securities") and are not intended to provide the basis for any credit or any other third party evaluation of the securities. If any such offer or invitation is made, it will be made through a separate and distinct documentation in the form of a prospectus, offering circular or other equivalent document together with Final Terms or other Pricing Supplement (together "a prospectus") and any decision to purchase or subscribe for any securities pursuant to such offer or invitation should be made solely on the basis of such prospectus and not these materials.

These materials should not be considered as a recommendation that any investor should subscribe for or purchase any securities. Any person who subsequently acquires securities must rely solely on the final prospectus published by the Company in connection with such securities, on the basis of which alone purchases of or subscription for such securities should be made. In particular, investors should pay special attention to any sections of the final prospectus describing any risk factors. The merits or suitability of any securities or any transaction described in these materials to a particular person's situation should be independently determined by such person. Any such determination should involve, *inter alia*, an assessment of the legal, tax, accounting, regulatory, financial, credit and other related aspects of the securities or such transaction.

These materials may contain projections and forward-looking statements. Any such forward-looking statements involve known and unknown risks, uncertainties and other factors which may cause the Company's actual results, performance or achievements to be materially different from any future results, performance or achievements expressed or implied by such forward-looking statements. Any such forward-looking statements will be based on numerous assumptions regarding the Company's present and future business strategies and the environment in which the Company will operate in the future. Further, any forward-looking statements will be based upon assumptions of future events which may not prove to be accurate. Any such forward-looking statements in these materials will speak only as of the date of these materials and the Company assumes no obligation to update or provide any additional information in relation to such forward-looking statements.

These materials are confidential, are being made available to selected recipients only and are solely for the information of such recipients. These materials must not be reproduced, redistributed or passed on to any other person or published, in whole or in part, for any purpose without the prior written consent of the Company.

These materials are not intended for distribution to, or use by any person or entity in any jurisdiction or country where such distribution or use would be contrary to local law or regulation. In particular, these materials (a) are not intended for distribution and may not be distributed in the United States or to U.S. persons (as defined in Regulation S) under the United States Securities Act of 1933, as amended and (b) are for distribution in the United Kingdom only to persons who meet the following criteria: 1. (i) investment professionals falling within Article 19(5) of the Financial Services and Markets Act 2000 (Financial Promotion) Order 2005 (the "Order") or (ii) persons falling within Article 49(2)(a) to (d) ("high net worth companies, unincorporated associations etc") of the Order and 2. "market counterparties" or "intermediate customers" (within the meaning of the rules of the Financial Services Authority).