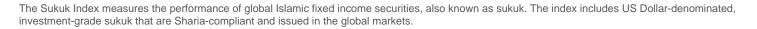


Citi Fixed Income Indices

November 30, 2014

Sukuk Index

Multi-Asset | US Dollar

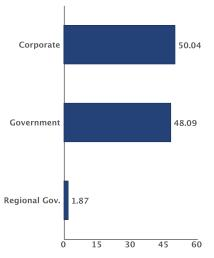


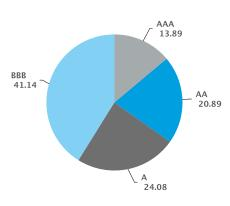
INDEX PROFILE

Description	# of Issues	Par Amount*	Market Value*	Market Weight (%)	Average Coupon (%)	Average Life (Years)	Yield to Maturity (%)	Effective Duration	OAS (bps)
Sukuk Index	60	48.99	51.10	100.00	3.74	5.71	2.64	4.64	119
1-3 Years	22	13.39	14.13	27.66	3.90	2.15	1.62	1.96	87
3-5 Years	23	20.45	21.27	41.63	3.35	3.92	2.49	3.67	114
5-7 Years	2	1.30	1.41	2.77	4.36	6.20	3.09	5.46	125
7-10 Years	11	11.85	12.17	23.81	3.89	8.88	3.63	7.53	145
10+ Years	2	2.00	2.11	4.13	5.28	28.85	4.96	15.15	218
Government	21	23.80	24.57	48.09	3.25	5.14	2.57	4.54	105
Regional Government	2	0.90	0.95	1.87	4.16	2.68	1.47	2.53	54
Corporate	37	24.29	25.57	50.04	4.20	6.40	2.75	4.82	134

^{*}In USD billions

ASSET CLASS AND QUALITY COMPOSITION (Market Weight %)



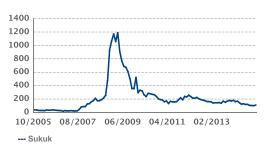


Index Quality: Index quality is defined to be the rating assigned by Standard and Poor's Financial Services LLC ("S&P") when it exists. If a bond is not rated by S&P but it is rated by Moody's Investor Service, Inc ("Moody's"), the S&P equivalent of the Moody's rating is assigned. If a bond is split-rated, that is rated investment grade by S&P or Moody's and high yield by the other, index quality is taken to be S&P equivalent of the investment grade rating.

HISTORICAL INDEX LEVEL (Unhedged)



OPTION ADJUSTED SPREAD*



*OAS to the US Swap Curve

www.yieldbook.com/citi-indices



Citi Fixed Income Indices



Sukuk Index | November 30, 2014

TOP 10 ISSUERS (By Market Weight)

Description	# of Issues	Par Amount*	Market Value*	Market Weight (%)	Average Coupon (%)	Average Life (Years)	Yield to Maturity (%)	Effective Duration	OAS (bps)
SAUDI ELECTRICITY CO	6	6.25	6.57	12.85	4.26	14.47	3.69	9.39	145
ISLAMIC DEVELOPMENT BANK	6	6.05	6.09	11.92	1.74	3.59	1.60	3.24	36
PERUSAHAAN PENERBIT SBSN INDOIII	3	4.00	4.19	8.19	4.75	7.27	3.72	6.07	183
SOQ SUKUK A QSC	2	4.00	4.11	8.04	2.67	5.63	2.30	5.11	67
HAZINE MUSTESARLIGI VARLIK KIRAL	3	3.75	3.83	7.49	3.84	5.28	3.41	4.60	189
MALAYSIA (GOVERNMENT)	2	2.00	2.15	4.21	3.65	3.60	1.81	3.30	69
UNITED ARAB EMIRATES GOVT OF	1	1.50	1.68	3.29	6.25	2.59	2.49	2.36	158
OOREDOO QSC	1	1.25	1.30	2.55	3.04	4.01	2.28	3.74	90
FGB SUKUK CO LTD	2	1.15	1.22	2.39	3.91	1.87	1.37	1.80	72
EMAAR SUKUK LTD	2	1.00	1.16	2.26	7.45	3.15	2.23	2.80	119

^{*}In USD billions

DESIGN CRITERIA AND CALCULATION METHODOLOGY

Coupon:	Fixed-rate, floating-rate
Currency:	USD
Minimum Maturity:	At least one year
Minimum Size Outstanding:	USD 200 million
Minimum Quality:	BBB- by S&P or Baa3 by Moody's
Weighting:	Market capitalization
Rebalancing:	Once a month at month end
Cash Reinvestment Rate:	One-month US Dollar Eurodeposit rate for the calculation period
Pricing:	Primary: Citi trader pricing Supplementary: third-party pricing sources, transaction-related information, and proprietary pricing models
Calculation Frequency:	Daily
Settlement Date:	Monthly – Settlement is on the last calendar day of the month. Daily – Same day settlement except if the last business day of the month is not the last calender day of the month; then, settlement is on the last calendar day of the month.
Base Date:	September 30, 2005

ACCESS TO CITI FIXED INCOME INDICES

- www.yieldbook.com/citi-indices
- The Yield Book
- Citi VelocitySM
- Bloomberg SBI <GO>; SBBI <GO>
 - Sukuk Index SBKU <INDEX>
- Other data and analytic vendors and financial news organizations.
 A full list of those is available in Citi's Index Guide

CUSTOMIZATION

- Citi offers flexibility in customizing its family of fixed income indices to meet the most specific investment goals
- Customization options include sector, industry, geography, currency, maturity, rating, issue size, weighting methodology, and more

LICENSING

Citi's fixed income indices are designed, calculated and published by Citigroup Index LLC and may be licensed for use as underlying indices for OTC or exchange-traded structured products, including ETFs, swaps, warrants, and certificates.

The information and data (collectively, "Index Data") contained herein is provided by Citigroup Index LLC ("CitiIndex") solely for information purposes with respect to the index discussed herein (the "Index") and nothing herein constitutes (a) a recommendation or an offer to sell or a solicitation to deal in any financial product, enter into any transaction, or adopt any investment strategy, or (b) legal, tax, regulatory, financial, or accounting advice. None of CitiIndex, its directors, officers, employees, representatives, delegates, contractors, or agents (each, a "CitiIndex Person") makes any express or implied representations or warranties as to (i) the accuracy, adequacy, or completeness of the Index Data, (ii) the advisability of purchasing or entering into any financial product the performance of which is linked, in whole or in part, to the Index, (iii) the results to be obtained by the issuer of any product linked to the Index or by any other person or entity, from the use of the Index or any data included therein for any purpose, (iv) the merchantability or fitness for a particular purpose of the Index, or (v) any other matter. Each CitiIndex Person hereby expressly disclaims, to the fullest extent permitted by applicable law, all warranties of accuracy, completeness, merchantability, or fitness for a particular purpose with respect to the Index and any Index Data. To the fullest extent permitted by applicable law, no CitiIndex Person shall have any liability (direct or indirect, special, punitive, consequential, or otherwise) to any person even if notified of the possibility of damages. CitiIndex is not under any obligation to continue the calculation, publication, and dissemination of the Index, nor shall any CitiIndex Person have any liability for any errors, omissions, interruptions, or delays relating to the Index. CitiIndex acts as principal and not as agent or fiduciary of any other person.

The Index reflects the performance of notional investment positions in its constituents. There is no actual portfolio of assets to which any person is entitled or in which any person has any ownership interest. The Index merely identifies certain hypothetical investment positions, the performance of which are used as a reference point for the purpose of calculating the level of the Index. The Index and the information contained herein are Citilndex's proprietary material. No person may reproduce or disseminate the information contained herein without the prior written consent of Citilndex.

© 2014 Citigroup Index LLC. All rights reserved. Citi, Citi and Arc Design, and Citi Velocity are trademarks and service marks of Citigroup Inc. or its affiliates and are used and registered throughout the world. The Yield Book is a registered service mark of The Yield Book Inc. and is registered in the U.S. and other countries.